# **Bridge to Success 4**

Term 1 Week 3 Unit 2 Lesson 1 English Grade 4 Ms Lateefa Alremeithi


### **National Anthem**








### You will need:



Learner's Book



Activity Book



Always be ready, if you don't have your books you will find them on LMS and AlDiwan

## Lesson 1 Skill Outcome

- En.2.L.CS.3 Listen and identify some details in short, simple texts on familiar topics.
- En.2.S.IP.4 Participate in short, simple interactions on familiar topics.

## Lesson 1 Vocabulary

• family, community: grandfather, grandmother, father, mother, aunt, uncle, sister, brother, cousin, grandson

## **Grammar Topic**

- G.13.2 | 2.1 Present Time (present continuous) What are the people doing in the picture?
- FL.7 Describing objects Describing what people are doing in a picture

## Introduction Eid – How do you celebrate Eid?



### Learner's Book Page <u>13</u>

Have you ever celebrated Eid? How do you celebrate it? How did you celebrate it differently this year?

### Look at the picture What are the people doing?

### <sup>/</sup> Family and memories

#### We're going to:

talk about family celebrations from around the world talk about and name family members understand a poem about growing up read about childhood memories and write our own

#### Lesson 1 Family celebrations

Talk about it

Unit


2

00:04:0

🙆 🕼 Have you ever celebrated Eid Al Fitr?

What can you remember about it? The picture is in Dubai, in the UAE. What are the people doing?





### Learner's Book Page <u>14</u>

Listen Use the words in sentences

### Mariam is a photographer

My sister enjoys cooking

- I visit my grandmother in Eid
- My aunt helps in Eid preparations
- I enjoy playing with my cousins



#### 8 2 Listen

Choose a question. Listen for the answer. Share the information with your class.

- 1 Who made the food?
- 2 Who is Mariam and what is she doing?
- 3 What are they going to do after lunch?


#### 3 Word study

Use the words in the box to talk about the picture on page 13. Listen to Mariam again to check.

photographer sister grandmother grandson aunt cousin

#### 4 Let's make it!

Make a moon and star mobile as a decoration for Eid Al Fitr. Follow the instructions.



You need card, paint

or glue, glitter, string

and a stick.



First, cut out the

moon and star.





Make a hole at the top of the moon and star.




5 Then tie a piece of string through the holes and tie to the stick.



Finally, tie a piece of string in the middle of the stick and hang your mobile.











- 1. Get out your white board, marker and eraser
- 2. Read the question
- 3. Draw the symbol of the correct answer
- 4. Count you point





### Activity Book Page <u>11</u>


## **2** Family and memories



#### Lesson 1 Family celebrations

#### 1 Let's do it!

Read and follow the instructions to finish the picture.



There is a man taking photos. Draw a camera in front of him. Nasr is taking photos on his mobile phone. Draw a mobile phone in his hand. Draw a beard on the grandfather. Draw his grandson standing next to him.

#### Challenge

Have you ever been to an Eid Al Fitr celebration or a family party? Write two or more sentences about it and draw a picture.

### Tell me one thing you learnt today.



## Type your self assessment in the chat

# I will take the attendance



## I Understand



Copyright 2014 Nikki Sabistor



### 4-5 Wheel

### 4-6 Wheel

