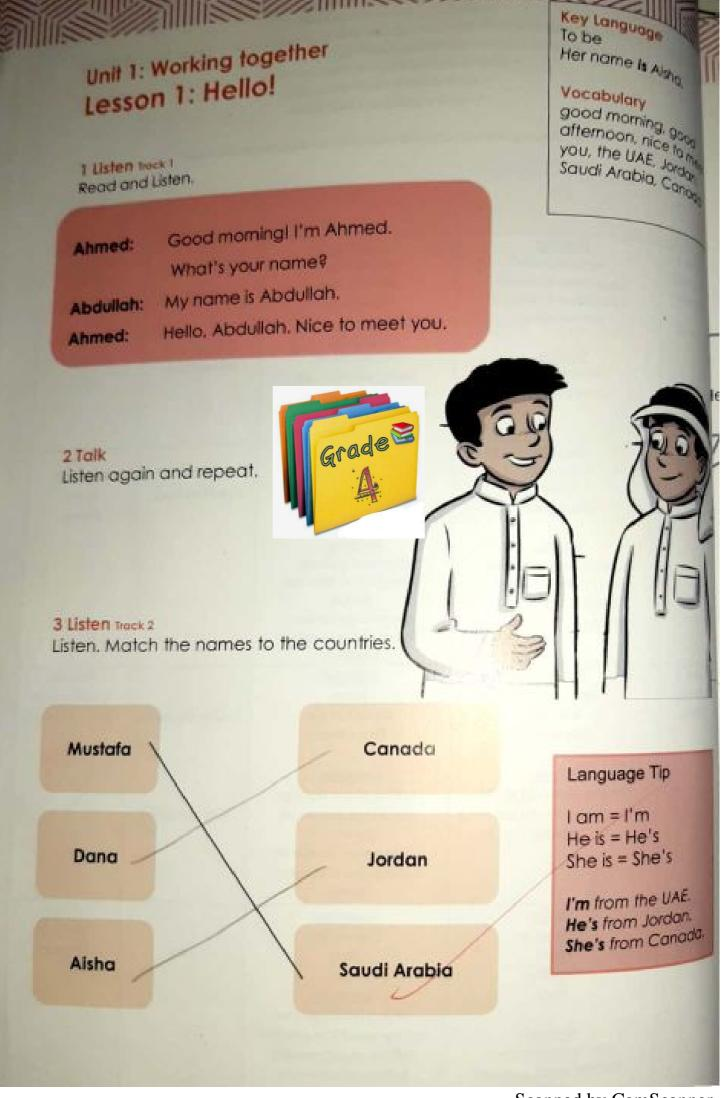
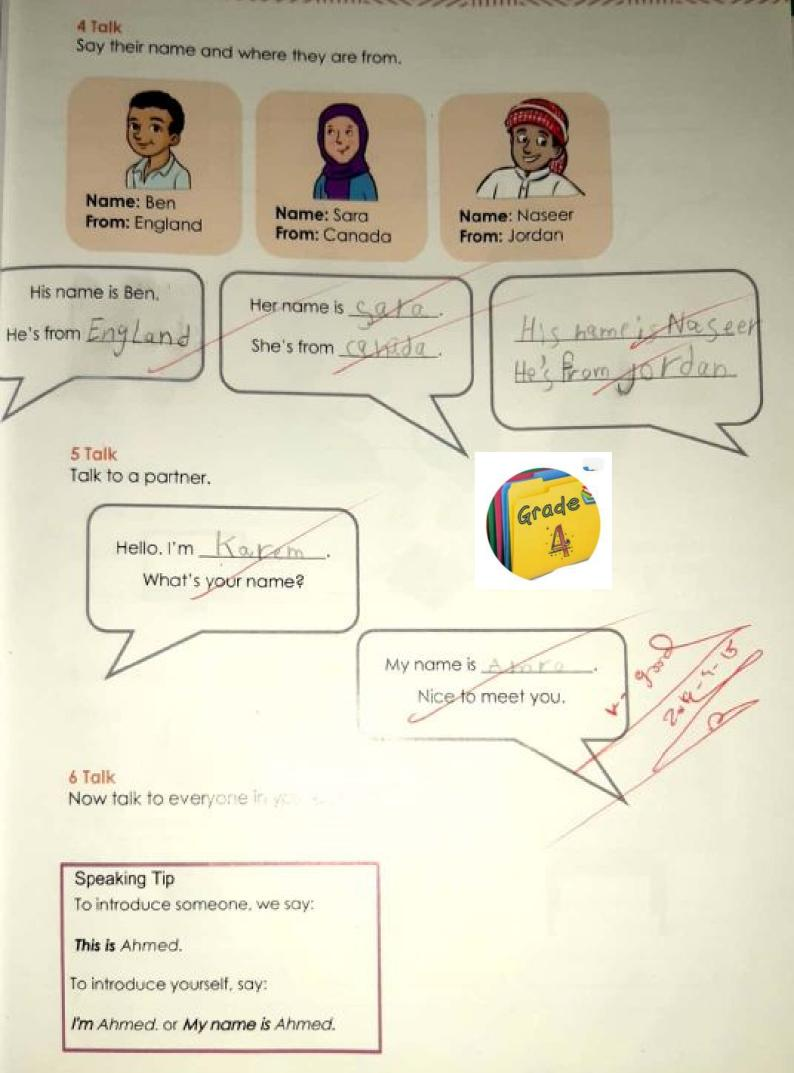
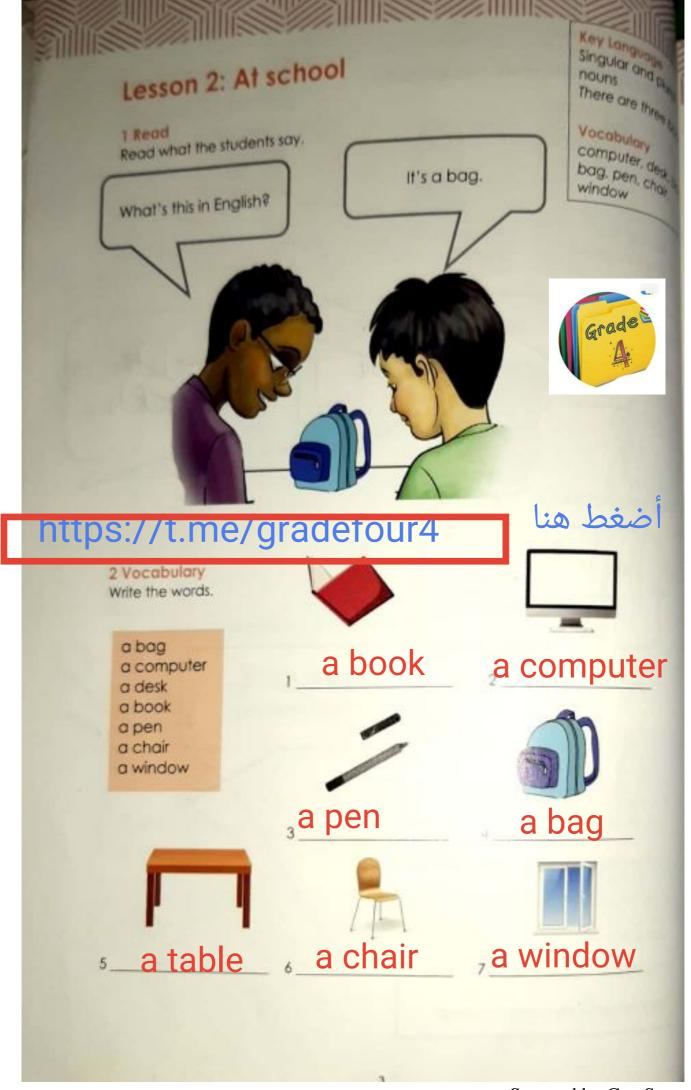


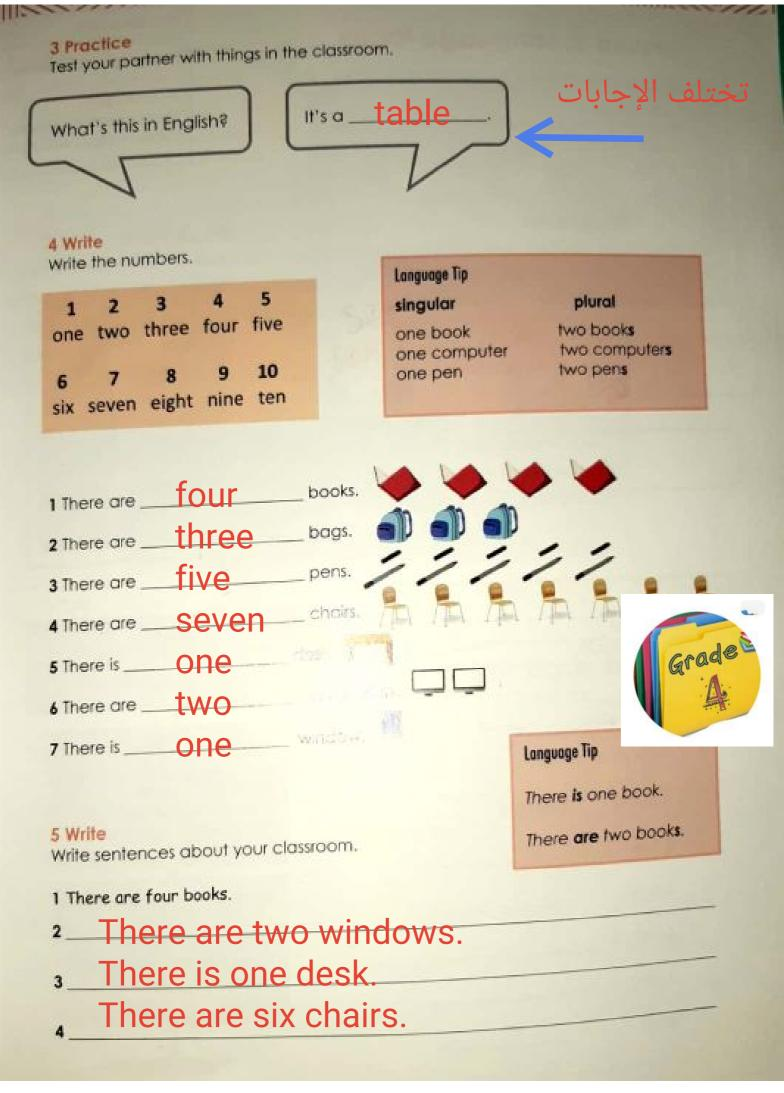
https://t.me/gradefour4











Lesson 3: Language focus

1 Read Track 3

Read about three students and their classrooms. Where are the students from?

Key Language STATE OF THE PARTY Plural nouns There are ten ship Vocabulary board, outside, in table, tree, classe

1

My classroom

There are fifteen students in my class. I like my classroom. There are lots of books. I like books.

Noor, age 14 (the UAE)

My classroom

There are ten students in my class. I like my classroom. There are boxes with per and paper inside. I like drawing pictures Mariam, age 11 (Georgia)

My classroom

There are fourteen students in my class. There are six boys and eight girls. I like my classroom. There is a big window with trees outside.

Ben, age 8 (England)

2 Read

Read again. Circle all the plural nouns.



Nouns are nam of things. singular = 1 pl = 2 or more

3 Practice

Write plural nouns.

students 1 student

2 bus buses

books 3 box

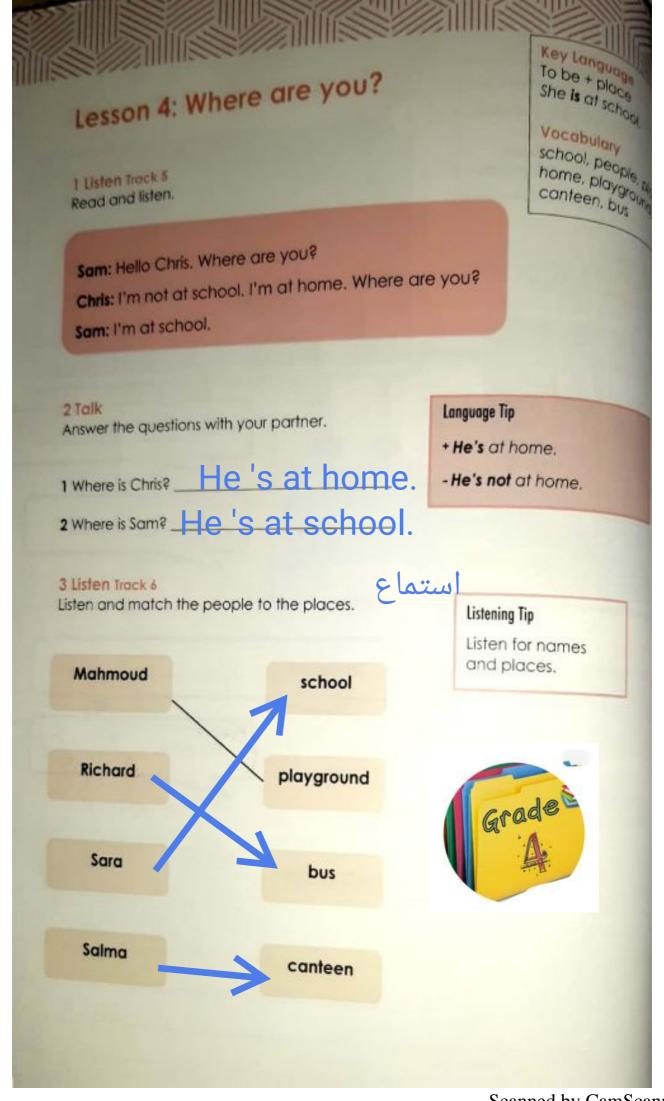
pencils 4 pencil

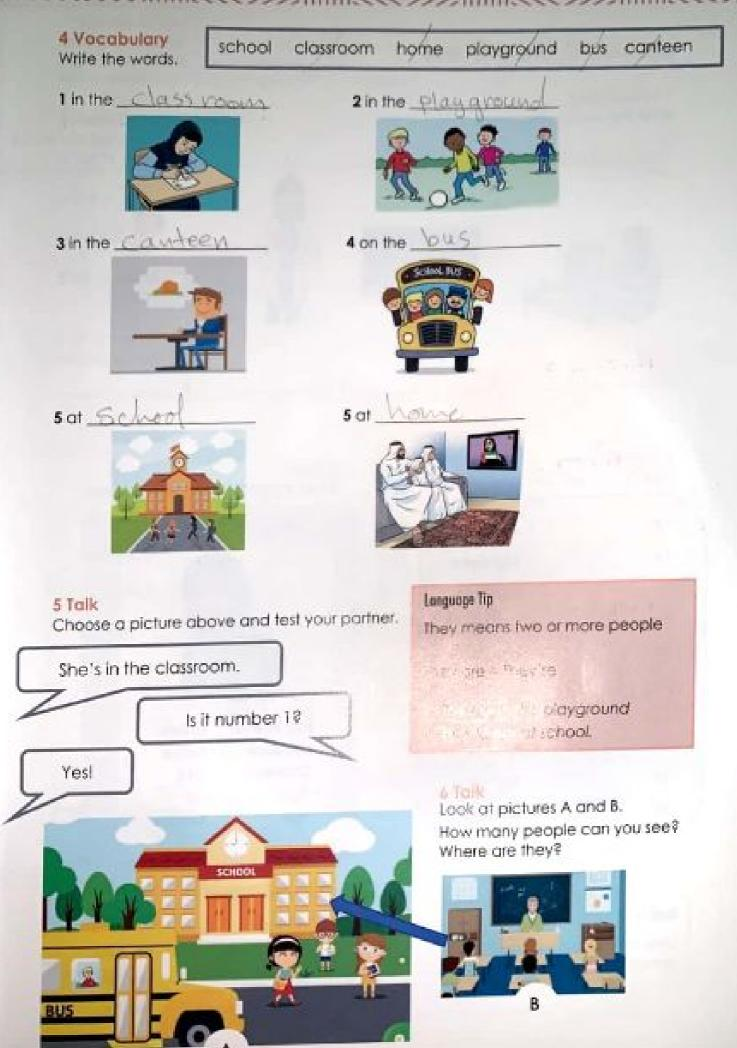
boys 5 boy

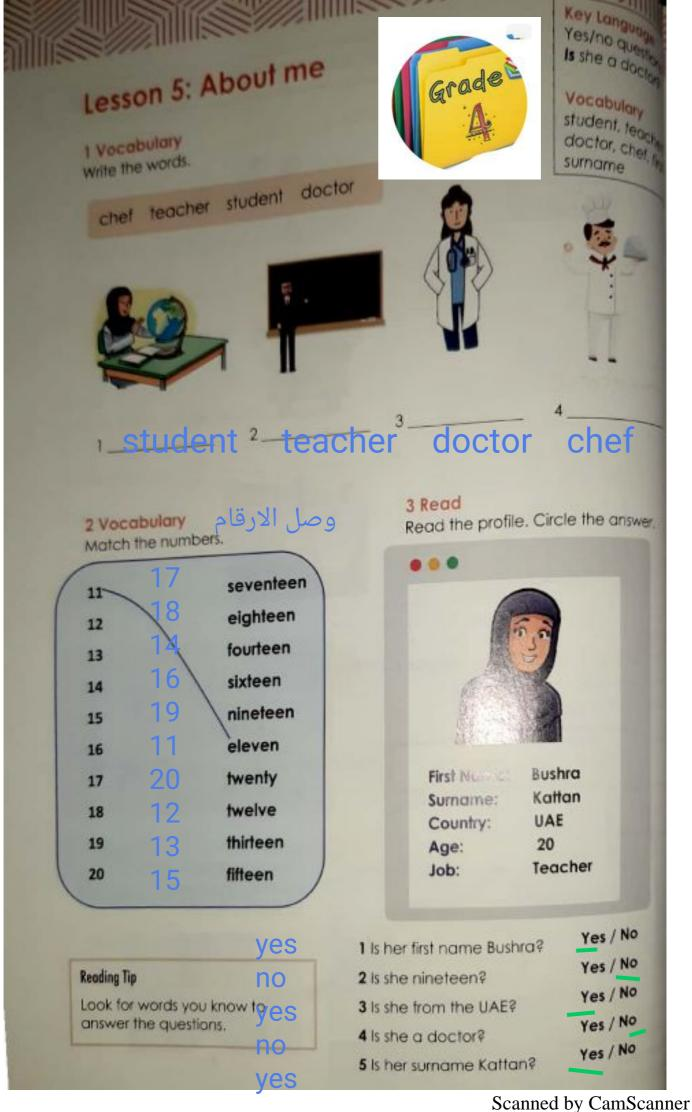
6 girl

singlar plural +5 a girl qiris a boy boys a student students

singlar plural +es a bus buses a sandwich sandwiches a box boxes a dish dishes

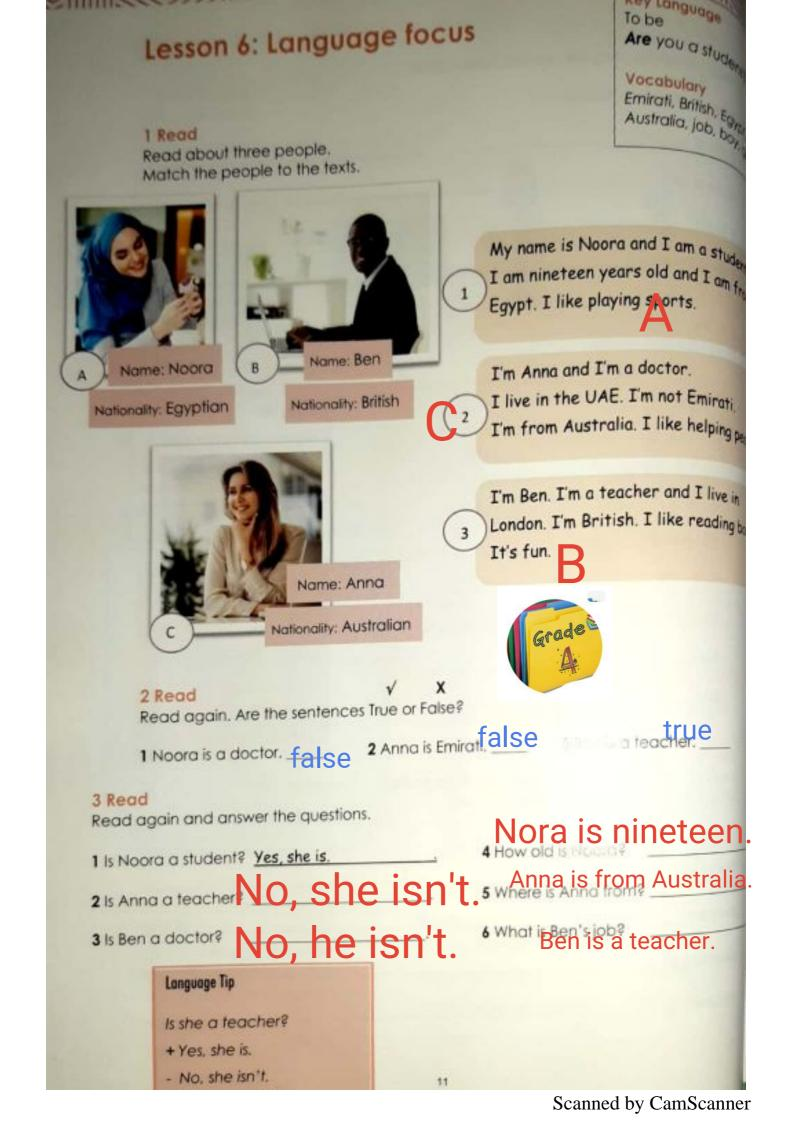






4 Write Grade Write sentences using the answers from Activity 3. 1 Her first name is Bushra. 2 She is twenty years old. 3 She is not ____ a doctor. 4 she is a teacher. 5 Her surname Kattan. 5 Write Write your own profile. Writing Tip Names and countries always start with a capital letter. Noora تختلف الإجابات من طالب Language Tip Surname: Questions: Country: Is she a teacher? Age: ____ + Yes, she is. is she a doctor? Job: - No. she isn't. 6 Write Swap books. Write two questions about the profile. Swap books again. Answer the questions. Is he/she a student? Question 1: ____ Answer: Question 2:

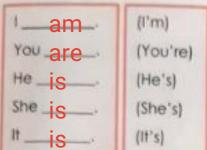
Answer: _____



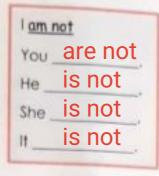


Complete the table.

Positive



Negative



(I'm not) (You're not) (He's not) (She's not) (It's not)


5 Practice

Cover page 11. What do you remember about the people?



6 Practice

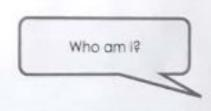
Complete the table.



7 Talk

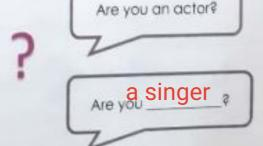
Play 'Who am 1?'.

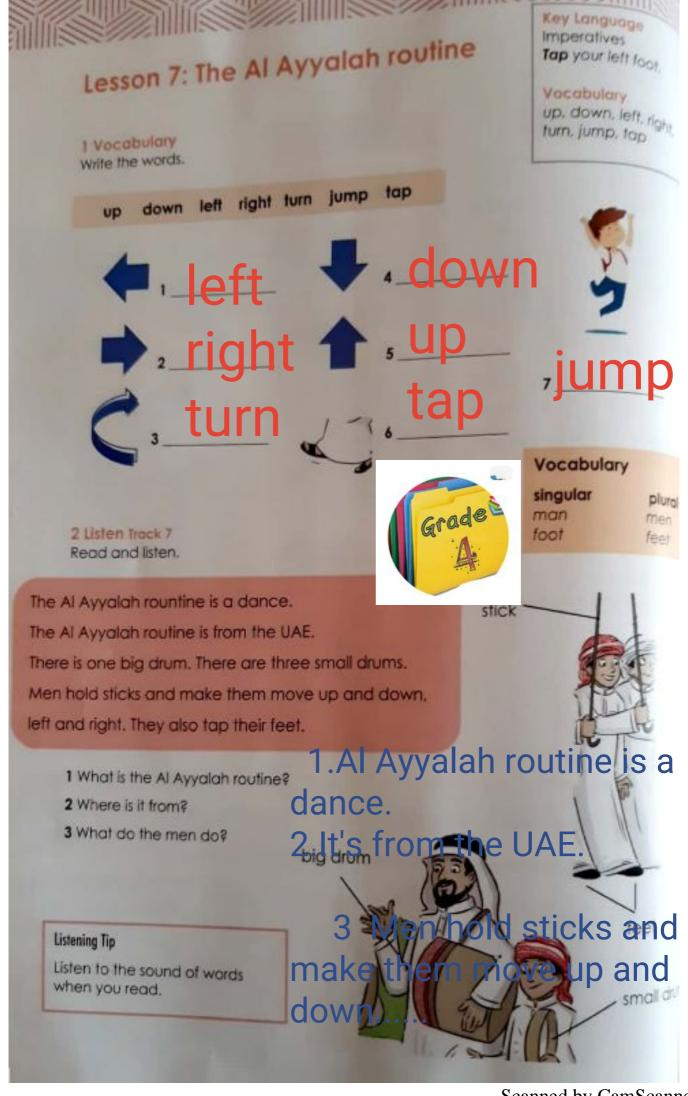
- 1 Think of a person. Don't tell anyone.
- 2 Your partner asks yes/no questions to guess the person.

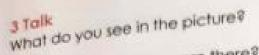


Vocabulary

an actor Emirati a boy
a sportsperson American a girl
a singer British a man
a student Egyptian a woman







- How many children are there?
- How many drums are there?
- How many sticks are there?





Hold your pen like a stick. Say the words in the box and do the actions

right turn jump tap

5 Practice

Stand in a line. Move together.

- 1 Tap your left foot.
- 2 Put your feet together.
- 3 Tap your right foot.
- 4 Put your feet together.
- 5 Jump forward twice.

Do it again!



Grade

3 Write

Write sentences.

1 it! / We've / done

we 've done it!

2 play / Let's / eleven fingers.

Let's play eleven fingers.

Let's try again.

Don't give up!




Remember sentences start with capital letters and end with full stops,



Let's try again.

4 Practice

Play eleven fingers. Use the table below.



	- Lingers	Dia you was:
Game	Number of fingers	yes / no
Game 1		
		Yes / no
Game 2		
		Yes / no
Game 3		

Lesson 9: Sharing in the classroom

Help your classing

help, ask

Key Language Talking about rule

Vocabulary coloured pencils scissors, shore, rue

I Read Track &

Read and listen to the conversation.

How many rules can you find? - two.

Class rules

Ms. Martin: Good morning, Emma, What's wrong?

I want the coloured pencils but Sara isn't sharing them. Emma:

Ms. Martin: Sara, remember the class rules. We share the pencils.

Sara: Okay, sorry Ms. Martin.

Emma, here are the pencils.

Emma: Thank you.

Ms. Martin: Sam, don't run with scissors! Remember the class rules.

Sam: Sorry Ms. Martin. We don't run with scissors.

Ms. Martin: Everyone, remember the class rules!

2 Read

Read the conversation again. Answer the questions.

1 What does Emma want?

a scissors coloured pencils c glue

2 Who is not sharing the coloured pencils?

a Emma b Sam c Sara

3 What does Sam say?

a sorry b thank you c please

Reading Tip

Read the words in the qu to find the answer.

3 Practice

Match the rules to the pictures.

1 Help your classmates.

2 Share things.

3 Don't run with scissors.

4 Put your hand up to ask question

5 Don't use mobile phones in class.







1.e 2.d

3.b

4.c

5.a







4 Read

Read and tick the best three rules.

Classroom rules

- 1 Don't talk when the teacher is talking.
- 2 Put your hand up to ask questions.
- 3 Share pens and pencils.
- 4 Don't use mobile phones.
- 5 Help your classmates.





5 Write

Write two rules for your classroom.

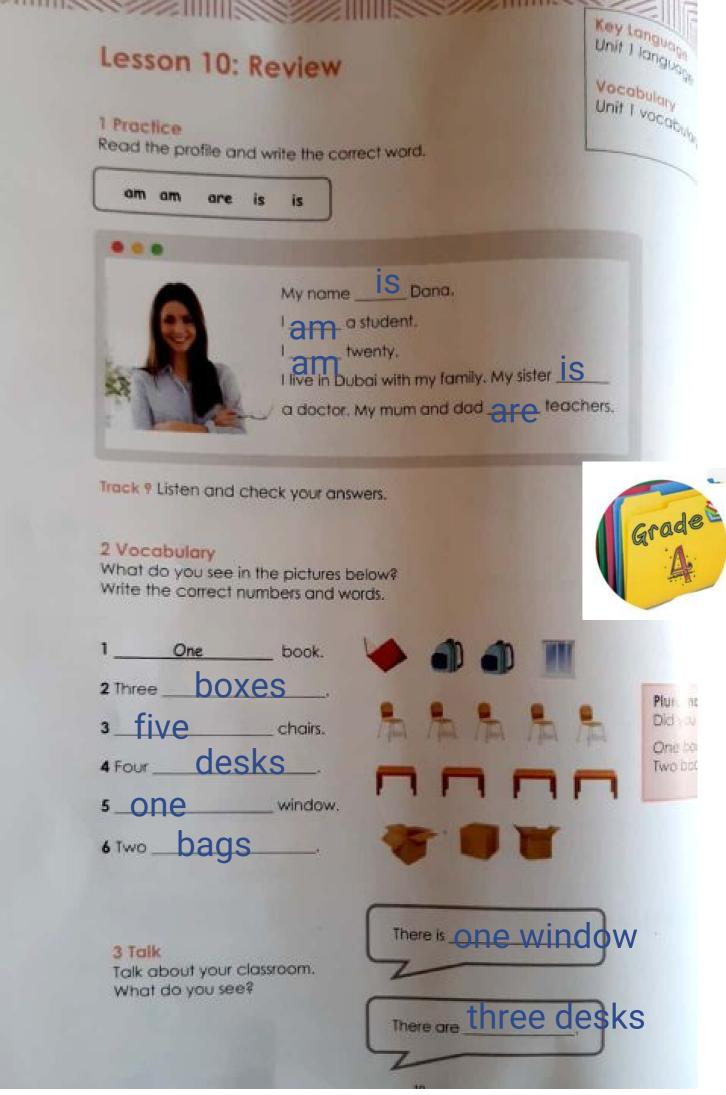
Writing Tip

Look at the pictures to help you make rules.

share pencils.

Put your hand up to ask questic





My classroom

My name is Noor and I'm from Abu Dhabi.

There are fourteen students in my class. I like my classroom.

The walls are blue. My desk is big. There are two windows.

There are lots of books. I like books. I read books in my classroom.



4 Read

Read about Noor and her classroom. Are the sentences True or False?

- 1 Noor is from Ajman. false
- 2 There are ten students. false
- 3 There are five windows false
- 4 There is one deskfalse
- 5 There are books. true
- 6 Noorlikes books, true

5 Write

Write sentences about your dream classroom.



My dream classroom

My name is____

There are



https://t.me/gradefour4

6 Talk

What are the rules in your classroom?

Don't run.

Share the pencils.

Speak English.